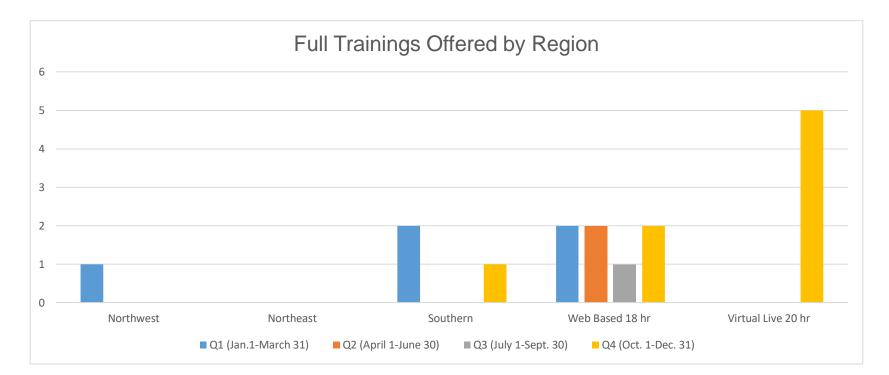
2020

WI Model Early Learning Standards Training Report



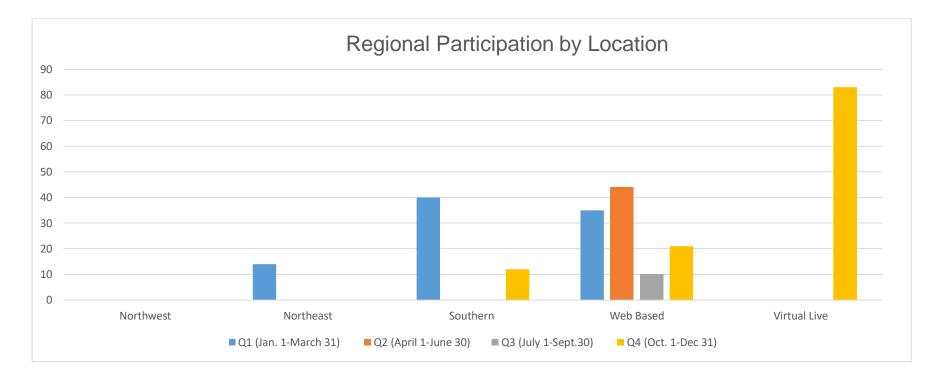
Wisconsin Model Early Learning Standards collaboratingpartners.com

Tiffany Swain Wisconsin Early Childhood Collaborating Partners



Full Trainings Offered by Region

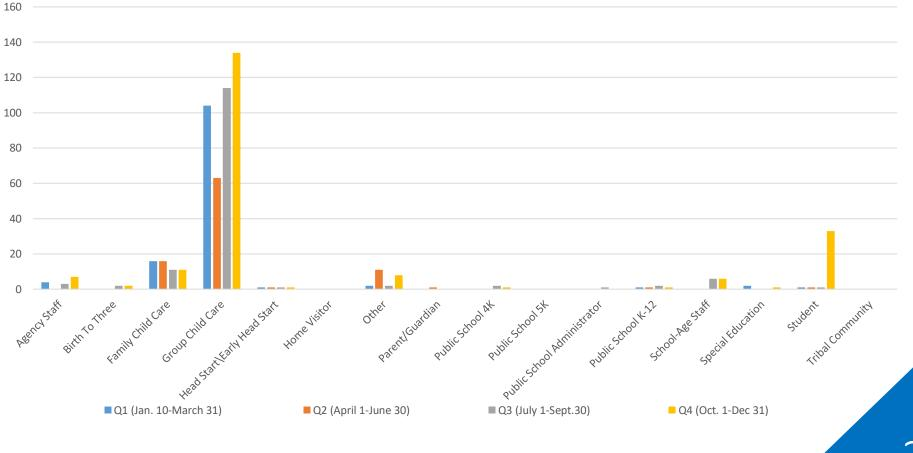
| Region | Q1 | Q2 | Q3 | Q4 | Total |
|--------------|----|----|----|----|-------|
| Northwest | 1 | | | | 1 |
| Northeast | | | | | 0 |
| Southern | 2 | | | 1 | 3 |
| Web Based | 2 | 2 | 1 | 2 | 7 |
| Virtual Live | | | | 5 | 5 |
| Total | 5 | 2 | 1 | 8 | 16 |



Regional Participation by Location

| Region | Q 1 | Q 2 | Q 3 | Q 4 | Total |
|--------------|-----|-----|-----|-----|-------|
| Northwest | | | | | 0 |
| Northeast | 14 | | | | 14 |
| Southern | 40 | | | 12 | 52 |
| Web Based | 35 | 44 | 10 | 21 | 110 |
| Virtual Live | | | | 83 | 83 |
| Total | 89 | 44 | 10 | 116 | 259 |

Participation by Sector



3

| Sector | Q1 | Q2 | Q3 | Q4 | Total |
|-----------------------------|----|----|----|-----|-------|
| Agency Staff | | 1 | | 1 | 2 |
| Birth To Three | 2 | | | 1 | 3 |
| Family Child Care | 3 | 3 | 1 | 20 | 27 |
| Group Child Care | 72 | 29 | 6 | 83 | 190 |
| Head Start\Early Head Start | 1 | 1 | 1 | 1 | 4 |
| Home Visitor | | 6 | 1 | 1 | 8 |
| Other | 6 | 1 | | 3 | 10 |
| Parent/Guardian | 1 | | 1 | | 2 |
| Public School 4K | | 1 | | 1 | 2 |
| Public School Administrator | | 1 | | 1 | 2 |
| Public School K-12 | | | | 1 | 1 |
| School-Age Staff | 3 | | | | 3 |
| Special Education | 1 | 1 | | 1 | 3 |
| Student | | | | 2 | 2 |
| Tribal Community | | | | | 0 |
| Total | 89 | 44 | 10 | 116 | 259 |

Participation by Sector