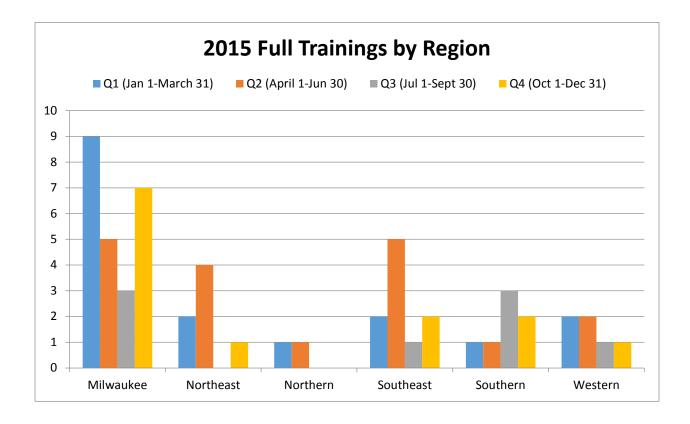
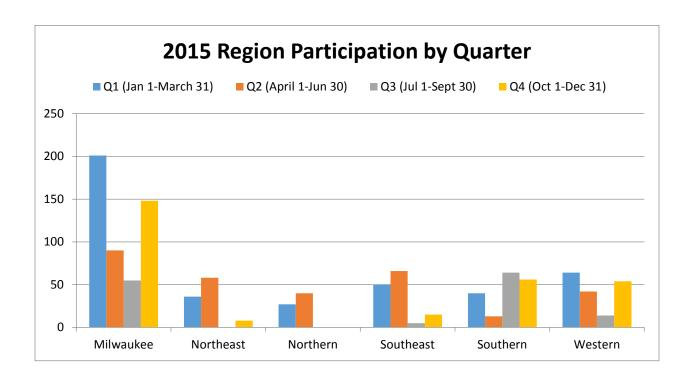
Wisconsin Model Early Learning Standards Training Report January 1, 2015-December 31, 2015



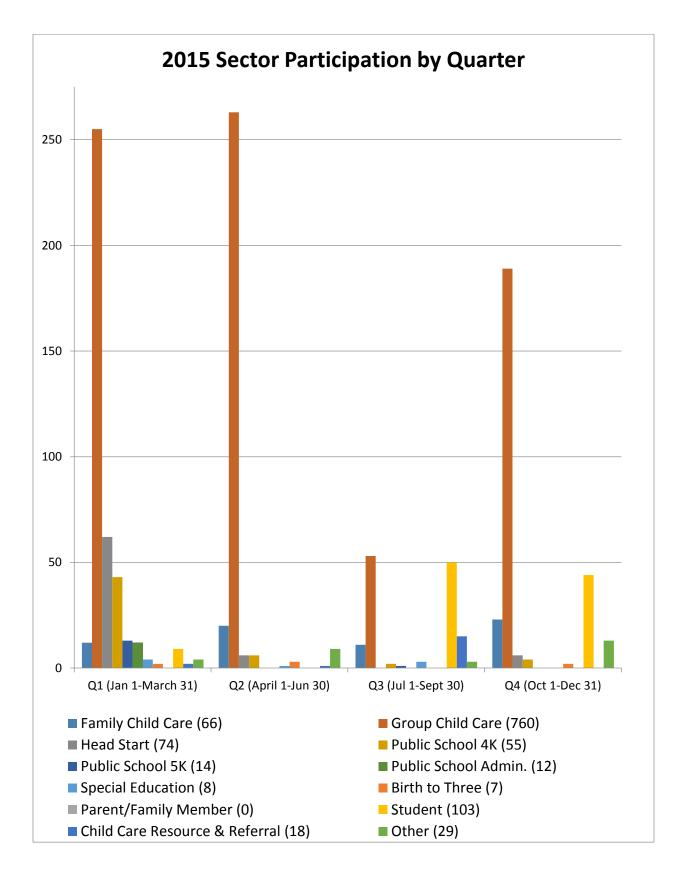
2015 Full Training by Region

	Milwaukee	Northeast	Northern	Southeast	Southern	Western	Total
Q1 (Jan1- March 31)	9	2	1	2	1	2	17
Q2 (April 1- June 30)	5	4	1	5	1	2	18
Q3 (Jul1- Sept-30)	3	0	0	1	3	1	8
Q4 (Oct1- Dec31)	7	1	0	2	2	1	13
Total	24	7	2	10	7	6	56



2015 Regional Participation by Quarter

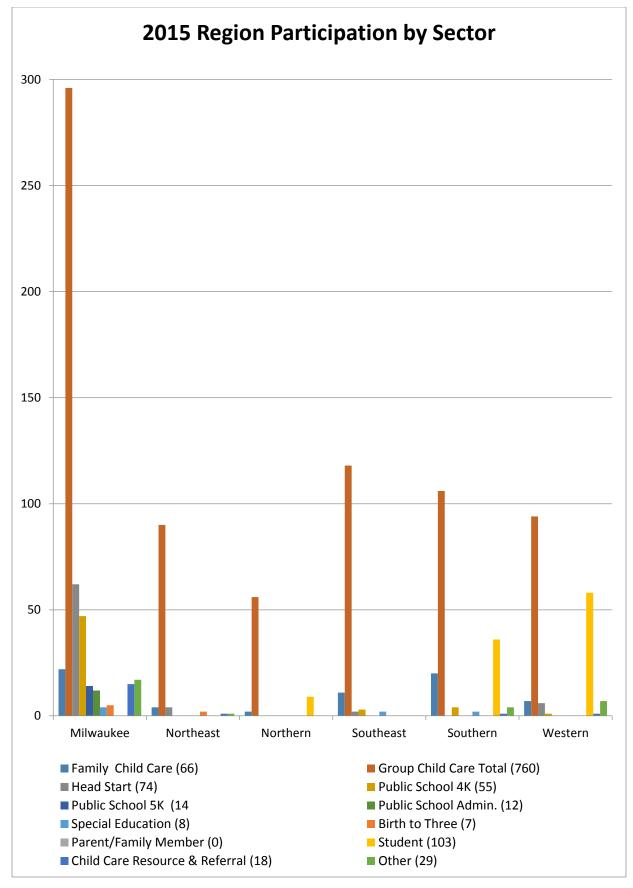
	Milwaukee	Northeast	Northern	Southeast	Southern	Western	Total
Q1 (Jan1- March 31)	201	36	27	50	40	64	418
Q2 (April 1- June 30)	90	58	40	66	13	42	309
Q3 (Jul1- Sept-30)	55	0	0	5	64	14	138
Q4 (Oct1- Dec31)	148	8	0	15	56	54	281
Total	494	102	67	136	173	173	1146



WI Model Early Learning Standards Trainer Report: Jan-Dec 2015

2015 Sector Participation by Quarter

Sector	Q1 (Jan1- March 31)	Q2 (April 1- June 30)	Q3 (Jul1- Sept-30)	Q4 (Oct1- Dec31)	Total
Family Child Care	12	20	11	23	66
Group Child Care	255	263	53	189	760
Head Start	62	6	0	6	74
Public School 4K	43	6	2	4	55
Public School 5K	13	0	1	0	14
Public School Administration	12	0	0	0	12
Special Education	4	1	3	0	8
Birth to Three	2	3	0	2	7
Parent/Family Member	0	0	0	0	0
Student	9	0	50	44	103
Child Care Resource& Referral	2	1	15	0	18
Other	4	9	3	13	29
Total	418	309	138	281	1146



WI Model Early Learning Standards Trainer Report: Jan-Dec 2015

Sector	Milwaukee	Northeast	Northern	Southeast	Southern	Western	Total
Family Child Care	22	4	2	11	20	7	66
Group Child Care	296	90	56	118	106	94	760
Head Start	62	4	0	2	0	6	74
Public School 4K	47	0	0	3	4	1	55
Public School 5K	14	0	0	0	0	0	14
Public School Administration	12	0	0	0	0	0	12
Special Education	4	0	0	2	2	0	8
Birth to Three	5	2	0	0	0	0	7
Parent/Family Member	0	0	0	0	0	0	0
Student	0	0	9	0	36	58	103
Child Care Resource& Referral	15	1	0	0	1	1	18
Other	17	1	0	0	4	7	29
Total	494	102	67	136	173	174	1146

2015 Region Participation by Sector

Region	County	Q 1 (Jan	Q2	Q3	Q 4	Total
-0		1-	(April1-	(July 1-	(Oct 1-	
		March	June 30)	Sept	Dec	
		31)	June 307	30)	31)	
		-	_	-	-	
Milwaukee	Milwaukee	9	5	3	7	24
Northeastern	Brown		1		1	2
Northeastern	Manitowoc		1			1
Northeastern	Outagamie	1	1			2
Northeastern	Waupaca		1			1
Northeastern	Winnebago	1				1
Northern	Marathon	1	1			2
Southeastern	Racine	2	2			4
Southeastern	Jefferson		1			1
Southeastern	Walworth		1			1
Southeastern	Washington				1	1
Southeastern/Online	Statewide		1	1	1	3
Southern	Dane	1	1	3	2	7
Western	La Crosse	2		1		3
Western	Rusk		1			1
Western	St. Croix		1			1
Western	Eau Claire				1	1
Total		17	18	8	13	56

2015 County Participation by Region

2015 Tribal Community Participation

Tribal Community	Participated in 2015
Bad River Band of Superior Chippewa	
Forest County Potawatomi	
Ho-Chunk Nation	✓
Lac Courte Oreilles Band of Lake Superior Chippewa	
Menominee Indian Tribe of WI	v
Oneida Nation	<
Red Cliff Band of Superior Chippewa	~
Sokaogon (Mole Lake) Band of Lake Superior Chippewa	
St. Croix Band of Lake Superior Chippewa	
Stockbridge-Munsee Band of Mohican Indians	✓
Total Number of Participants	8