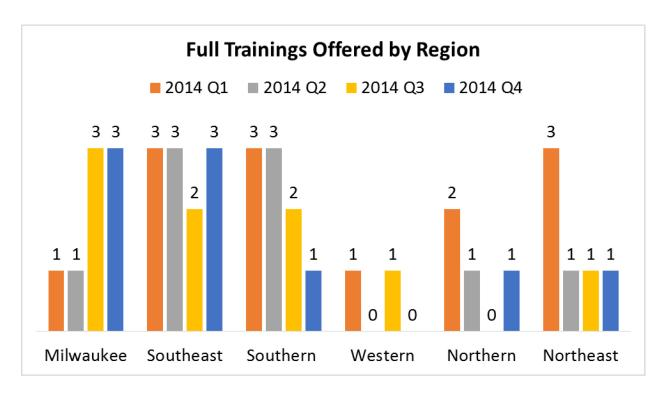
Full Trainings Offered by Region

	Milwaukee	Southeast	Southern	Western	Northern	Northeast	Total
2014 Q1	1	3	3	1	2	3	13
2014 Q2	1	3	3	0	1	1	9
2014 Q3	3	2	2	1	0	1	9
2014 Q4	3	3	1	0	1	1	9
Total	8	11	9	2	4	6	40

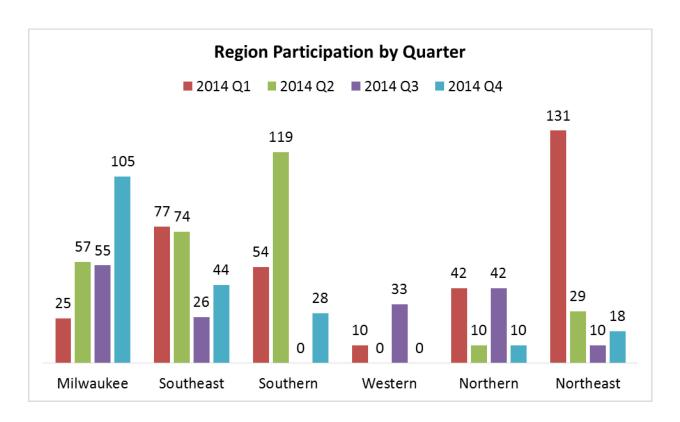


Other Trainings Held

	Milwaukee	Southern	Southeast	Western	Northern	Northeast
2014 Q1						Higher ed 6 hour in Brown County
2014 Q2						
2014 Q3	Milwaukee County trainings include 1 full Spanish				5 day training in Portage County	
2014 Q4						

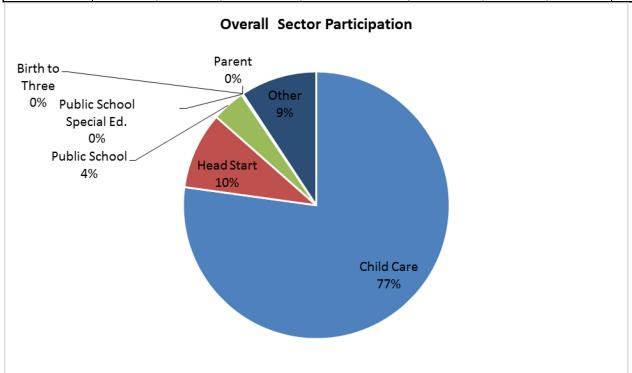
Region Participation by Quarter

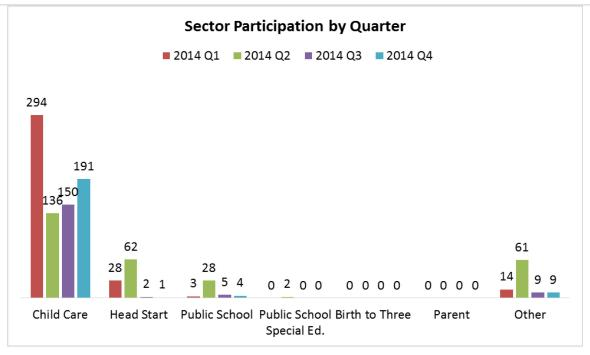
	Milwaukee	Southeast	Southern	Western	Northern	Northeast	Total
2014 Q1	25	77	54	10	42	131	339
2014 Q2	57	74	119	0	10	29	289
2014 Q3	55	26	0	33	42	10	166
2014 Q4	105	44	28	0	10	18	205
Total	242	221	201	43	104	188	999



Sector Participation by Quarter

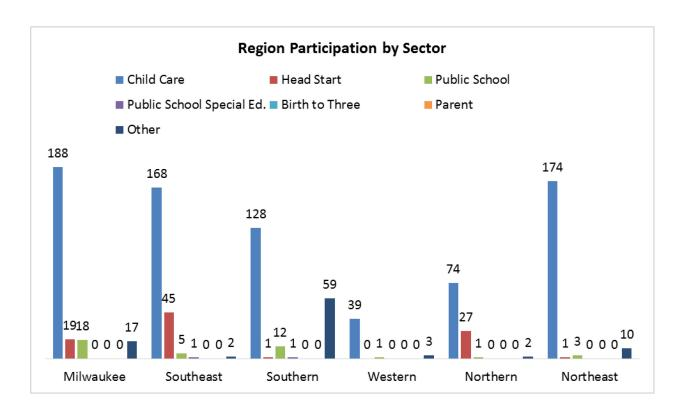
	Child Care	Head Start	Public School	Public School Special Ed.	Birth to Three	Parent	Other	Total
2014 Q1	294	28	3	0	0	0	14	339
2014 Q2	136	62	28	2	0	0	61	289
2014 Q3	150	2	5	0	0	0	9	166
2014 Q4	191	1	4	0	0	0	9	205
Total	771	93	40	2	0	0	93	999





Region Participation by Sector

	Child Care	Head Start	Public School	Public School Special Ed.	Birth to Three	Parent	Other	Total
Milwaukee	188	19	18	0	0	0	17	242
Southeast	168	45	5	1	0	0	2	221
Southern	128	1	12	1	0	0	59	201
Western	39	0	1	0	0	0	3	43
Northern	74	27	1	0	0	0	2	104
Northeast	174	1	3	0	0	0	10	188
Total	771	93	40	2	0	0	93	999



Full Trainings by County

